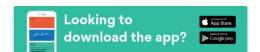
# Never miss an important update

Missed the swimming carnival? Forgot about the pupil-free day? Just want to know what the kids are doing? SkoolBag puts all your important school communication in one place - so you (or the kids) will never be in the wrong place at the wrong time again.

SkoolBag is free for parents and teachers, with no limits on content or notifications.



How to Install SkoolBag

Instructions for parents installing the SkoolBag app.





## Welcome to SkoolBag's 1m+ strong community.

The SkoolBag school app is the best way for parents to stay up-to-date with the school calendar, last minutes forms, newsletters and all school communications. Get started with SkoolBag in only a few minutes. Just follow these simple steps:

- 1. Download the SkoolBag app
- 2. Create an account
- 3. Add your school

## **Download the SkoolBag App**

Open the Apple App Store or the Google Play Store and search for and install 'SkoolBag'. Alternatively, click on the Google Play or Apple App Store Store icons above and download the SkoolBag App.



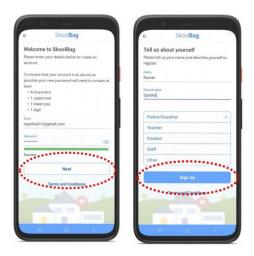
#### Create an account

Open the SkoolBag app and Click 'Sign Up'





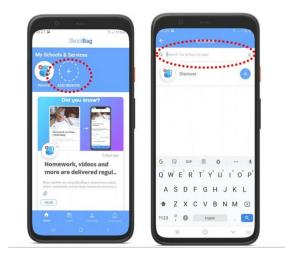
Enter your email address, create a password and click on 'Sign Up'



Open the confirmation email and confirm your account

#### Add your school

Open the app, and Click 'Add/Remove'



Click '+' to add your school, now you can see your school, under My Schools & Services

